## Towards Net Zero Energy Resilient Public Communities

IEA ECB Annex 73
Working Phase Experts Meeting

**Dr. Alexander Zhivov** 

**US Army Engineer Research and Development Center, Champaign, IL USA** 

Rüdiger Lohse

**KEA- Climate protection and energy agency of Baden- Württemberg GmbH, Germany** 

April 17, 2018 Frankfurt, Germany

## Scope

Decision-making process and a computer based modeling tools for achieving net zero energy resilient publicly owned (1) communities (military garrisons, universities, public housing, etc.)

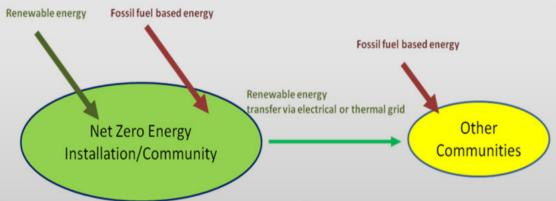
(1)- assumption: multiple ownership should not add complexity

## Objectives

- Energy Targets on building and community level: definitions, matrix, monetary values
- summarize, develop and catalog representative building models by building use type, applicable to national public communities/military garrisons building stocks
- Data-Base of Power and Thermal Energy Generation, Distribution and Storage Scenarios
- Guidance for Net Zero Energy Master Planning
- Generate integrative NZP Tool to effectively model and identify optimum energysupport infrastructures that ensure sustainment of mission critical functions for neighborhoods
- Generate implementation models considering business, financial and legal aspects for NZE master planning for public communities
- Provide dissemination and training in participating countries and the end users, mainly decision makers, community planners and energy managers and other market partners in the proceedings and work of the Annex subtasks.

## Important Definitions

• "The Net Zero energy community term denotes an energy configuration in which the amount of fossil fuel-based energy used over the course of a year is equal to the amount of energy from renewable energy sources that are exported from this community to a power or thermal grid for external users' consumption. Under this definition, net zero balance includes a combination of thermal and electrical energies presented in terms of primary (source) energy used;"



• "An Energy Resilient Community provides energy services required for mission-critical facilities (e.g., hospitals, datacenters, shelters, dining facilities, etc.) by planning for, withstanding, adapting to, and recovering from disruptions, both natural and manmade. The prioritization of energy services under limited resources is based on a multi-scenario, all-hazards view of how energy services lead to mission achievement for these facilities.

## Receptors

- Decision makers, planners, building owners, architects, engineers, energy managers and mission operators of public-owned and operated communities e.g.:
  - National Armed Forces through their Infrastructure Components, military garrisons,
  - University and high school campuses,
  - Hospitals and public housing which are responsible for all costs related to new construction, renovation and O&M.
  - Neigborhoods, quartiers
- Industry, energy service companies, architects, engineers and financiers supporting public communities

## **Annex Structure**

Subtask A	Collect and Evaluate Input Data for Energy Master Plan (EMP)
Subtask B	Collect Existing Case Studies and implement Pilot Studies
Subtask C	Describe existing and innovative technologies, architecture and calculation tools for performance analysis (including resilience) of central energy systems (power and thermal)
Subtask D	Develop Guidance for Net Zero Energy Master Planning
Subtask E	Develop a functional modeling tool to facilitate the Net Zero Energy Resilient Communities Master Planning Process
Subtask F	Business, legal and financial aspects of Net Zero Energy Master Planning.

#### **Subtask A: Energy Targets**

- Definition of specific decision making criteria, e.g.,
  - Site or end energy
  - Source or primary energy
  - Energy Efficiency
  - Energy Security
  - Energy Independence
  - Energy Resilience
  - Reliability of Energy Systems
- Definition of other non- energetic targets (comfort, functionality)
- Decision making Matrix
- Monetary value of the energy and other targets

# Subtask A: Example of energy targets (EUI) based on building activities and climate

Table 1 - Energy Use Intensity (EUI) Targets for New & Existing Facilities (Post-2008)

10% reduction below pre-2008 for DFAC and UEPH (Dining & Lodging); 20% reduction for all other building types

ASHRAE	Commercial Building Type	Army Building Type	ASHRAE Climate Zone																
100#			1A	2A	2B	3A	3B Coast	3B Other	3C	4A	48	4C	5A	5B	5C	6A	6B	7	8
1	Admin/professional office	446-656	31	32	31	34	26	31	26	37	32	32	38	34	31	43	38	46	65
1A	Company Operations Facility	14185	28	31	29	33	22	29	23	41	32	33	47	34	35	57	48	63	76
3	Government Office	11000000	39	40	39	42	33	38	34	46	39	40	48	42	39	54	47	58	81
3A	Brigade Headquarters	14182	59	58	55	57	50	54	50	61	55	53	66	58	53	74	65	79	90
38	Battalion Headquarters	14183	36	37	36	38	30	35	31	42	36	37	44	38	36	50	44	53	76
5	Mixed-use office	13000000	36	37	36	38	30	36	31	42	37	38	45	38	36	50	44	54	75
6	Other Office	A02746	30	31	30	32	26	30	26	35	30	31	38	32	30	42	37	45	62
7	Laboratory		142	141	137	140	118	132	127	155	138	143	167	150	145	186	169	199	265
8	Distribution / shipping center	Living to the	10	13	13	16	9	14	11	22	18	18	29	24	19	39	32	48	90
9	Non-refrigerated warehouse		5	6	6	8	4	7	6	10	9	9	14	11	10	19	15	23	43
29	Other classroom education	and the	20	20	20	20	14	19	17	23	20	21	26	22	22	30	26	32	48
30	Fast Food	(018 E 55 F	235	241	237	249	213	239	228	275	252	256	299	271	266	328	300	354	447
30A	Dining Facility	72210	351	361	351	362	311	350	321	384	361	354	410	365	362	452	417	492	571
31	Restaurant/cafeteria	0.000	127	131	127	135	113	129	123	149	136	140	161	147	149	176	163	192	241
32	Other food services	hit biles of	69	71	69	74	62	70	68	82	75	77	88	80	82	96	89	104	131
34	Dormitory/fraternity/sorority	20/90/7469	36	39	38	42	28	39	36	52	43	49	59	50	47	68	59	77	107
35A	Unaccompanied Enlisted Personnel Housing	72111	59	61	63	61	48	58	49	61	56	52	65	62	53	74	67	80	97
36	Hotel		45	46	43	47	42	44	43	50	47	47	51	50	48	55	53	59	68
37	Motel or inn	CHARGE EXPLOSE	50	48	47	46	43	45	41	47	45	43	48	45	44	50	47	51	62
38	Other lodging	er de Gert	48	45	45	44	41	43	40	44	43	41	45	43	42	48	45	50	59
46	Other Service	norse Jeous	48	48	46	47	40	45	43	52	47	48	57	50	49	62	57	67	90
46A	Tactical Equipment Maintenance Facility	21410	37	41	44	64	37	54	39	92	68	74	119	99	79	158	128	180	239
43	Repair shop	removed as	22	22	22	22	18	21	20	25	22	22	26	24	23	30	27	32	42
44	Vehicle service/repair shop	a selferition	26	26	26	26	22	25	23	29	26	26	31	28	26	34	31	37	49
45	Vehicle storage/maintenance	MORSON IN	11	11	11	11	10	10	10	13	11	11	14	12	12	15	14	16	22
50	Single family, detached	0.000	22	24	24	26	18	24	22	32	27	30	37	30	29	42	37	48	66
51	Single family, attached	No. of the Sec	26	27	27	30	20	28	26	37	31	34	42	35	34	48	42	54	77
52	Apartment, 2-4 units	100020000	38	40	40	45	30	41	38	54	46	51	62	52	49	71	62	81	112
53	Apartment, 5 or more units	and the same of	26	27	27	30	20	28	26	37	31	34	42	35	34	48	42	54	77

### Subtask A. Resiliency Matrix and Energy System Attributes

Mission Critical Facility Energy Requirements

- Uptime,
- % of energy delivered,
- Power/thermal energy quality requirements,
- fuel storage requirements/ minimum operation time

**Energy System Attributes** 

- Robustness,
- Redundancy,
- Reliability,
- Responsiveness,
- Resourcefulness/efficiency

### **Subtask A. Types of Threats**

- Abnormal Threats:
  - Fire,
  - Strong Winds,
  - Hurricane,
  - Tornado
  - Extreme Heat.
  - Seismic,
  - Flood

- Normal Threat
  - Physical Accident
- Malevolent Threat
  - Physical attack,
  - Cyber Attack

### Subtask A. Maps of Areas with Predominant Threats

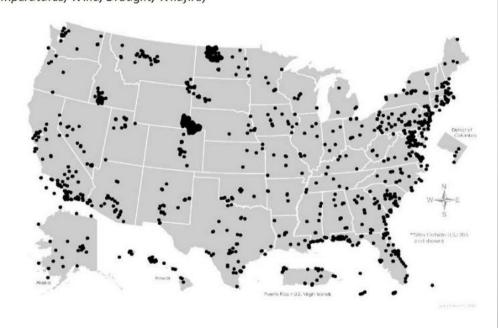
(Climate-Related Risk to Initial Vulnerability Assessment Survey)

Map 5 - Sites that Indicated Effects from Wildfire

Dated of Coverded

\*\*State Optace U.S.2 & Book showed

Map 7 - Sites that Indicated Effects from Multiple Vulnerability Areas (Flooding, Extreme Temperatures, Wind, Drought, Wildfire)



#### Subtask B. Case Studies



CENTRAL EX



"Ford Plant" are development, Minneapolis, MN

The University of Texas Austin

West Point USMA, NY

City of Gram, Denmark



City of Graz, Austria

## Subtask C. Database of Thermal and Power Technologies



**Electric Chiller** 



**Diesel Generator** 



Photovoltaic



AC Bus



**Absorption Chiller** 



**Fuel Cell** 



Gas Boiler



Wind Turbine



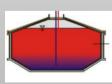
**Gas Turbine** 



Organic Rankine Cycle



**Electric Heater** 



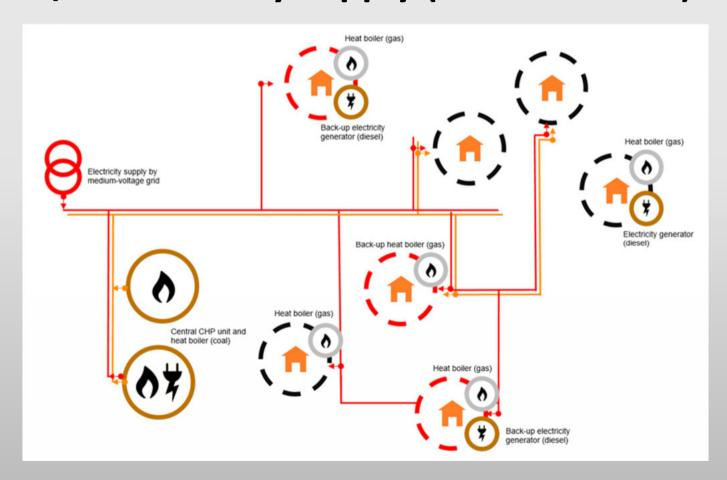
Thermal Storage

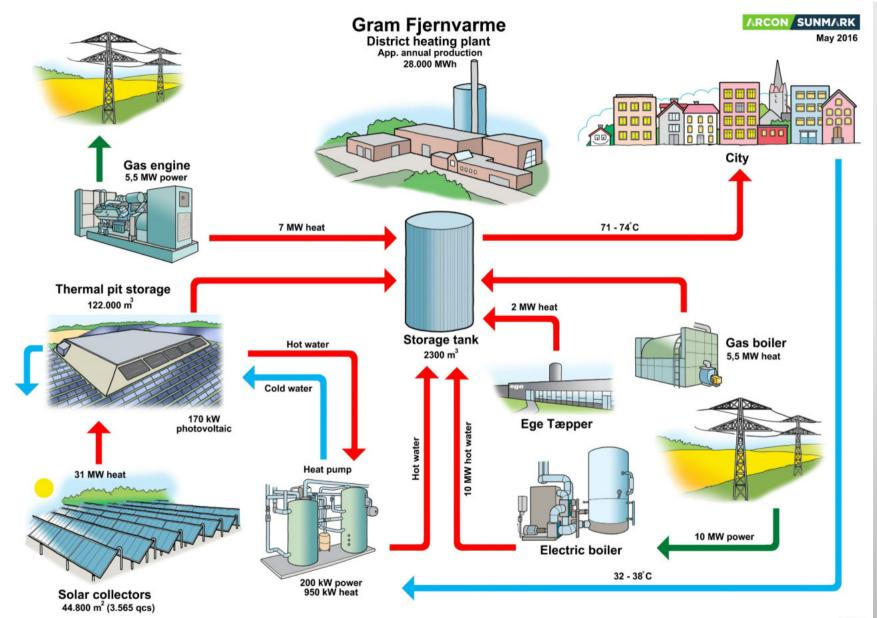


Power Storage

13

Subtask C. Example of energy supply system in a military garrison with mission-critical facilities including redundant heat and/or electricity supply (marked in red).







#### **Subtask D: Example of Requirement** for National Implementation

**Energy Efficiency in Buildings and Communities** 

ERDC Published Research 2006-2016


NY-14-010

#### **Energy Master Planning Towards Net-Zero Energy Communities/Campuses**

2



Critical Infrastructure System Security and Resiliency



ESTCP Project EW-201240

SEPTEMBER 201

Alexander Zhivov

Richard Liesen Mathew Swanson

U.S. Army Engineer Research and Development Center - Construction Engineering Research

positioned by the later of the

describiblistic factoring in the first In the Partiel Roman declared communication was asset was and the control of th margine March William Carl Star by Stronger

#### OFFICE OF THE ASSISTANT SECRETARY OF DEFENSE

3400 DEFENSE PENTAGON WASHINGTON, DC 20301-3400

MAR 3 1 2016

MEMORANDUM FOR ASSISTANT SECRETARY OF THE ARMY (INSTALLATIONS, ENERGY AND ENVIRONMENT) ASSISTANT SECRETARY OF THE NAVY (ENERGY,

INSTALLATIONS AND ENVIRONMENT) ASSISTANT SECRETARY OF THE AIR FORCE (INSTALLATIONS, ENVIRONMENT AND ENERGY) DIRECTORS OF THE DEFENSE AGENCIES DIRECTORS OF THE DOD FIELD ACTIVITIES

SUBJECT: Installation Energy Plans

UFC 2-100-03 (Draft) 10 March 2017

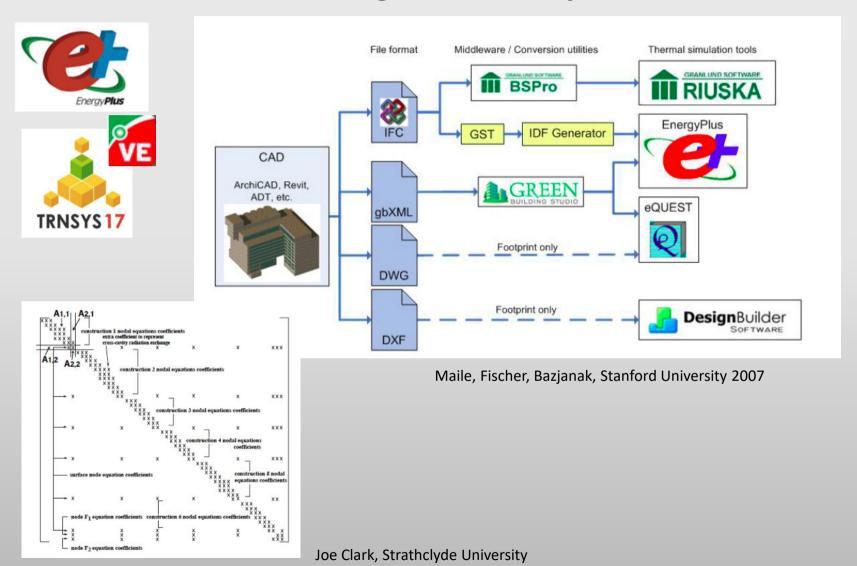
ARCHIVE

FIED FACILITIES CRITERIA (UFC)

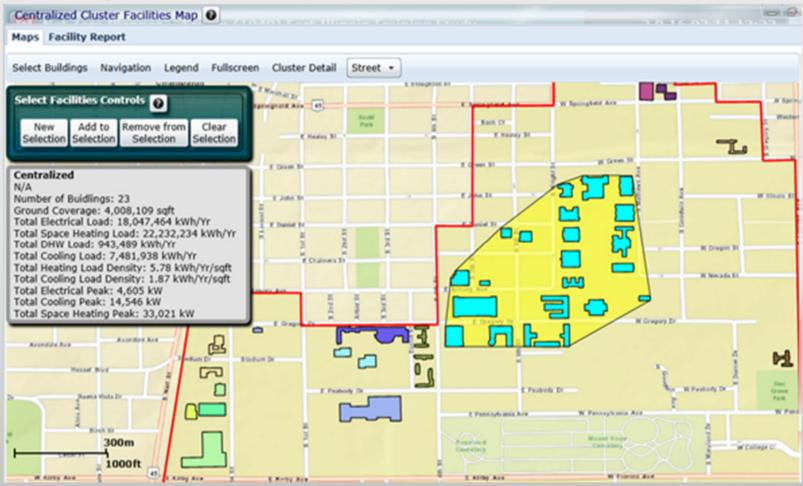
RESILIENCY PLANNING



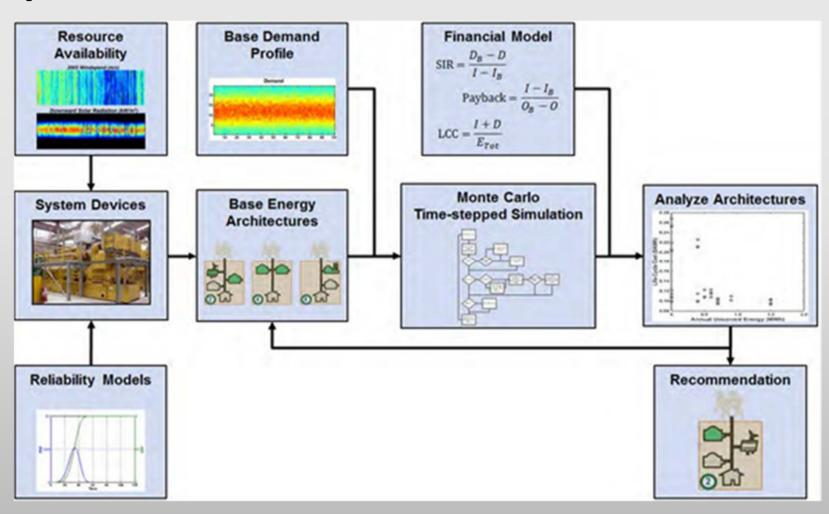
#### **Subtask E: German Building Community Simulation Model**



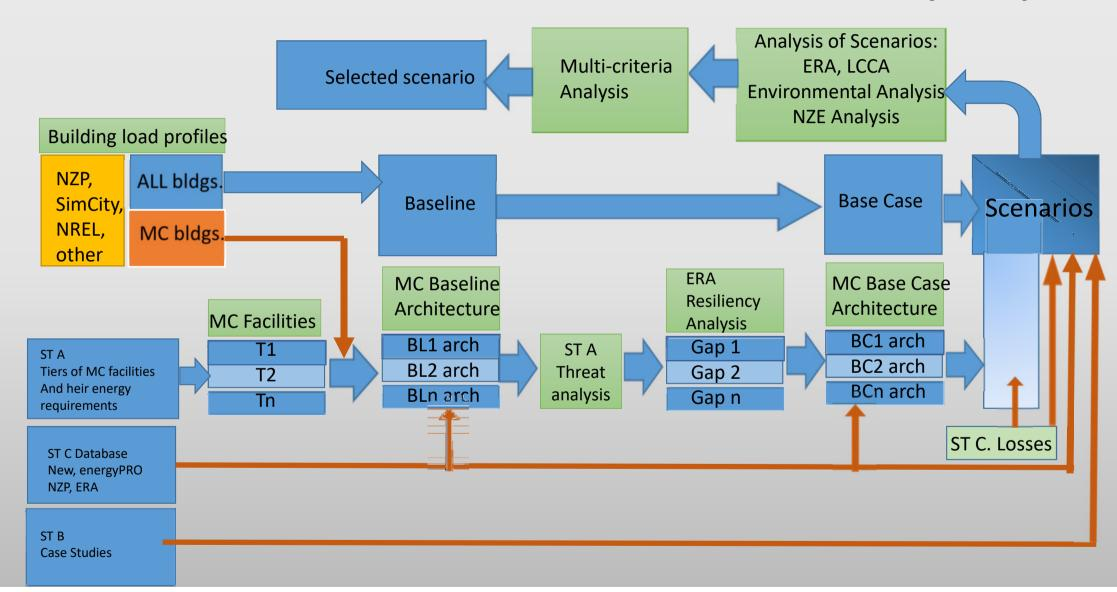
## Subtask E: US Army NZP-tool: Selection of Facilities to be Included in the Study



# Subtask E. MIT Lincoln Laboratories Energy Resilience Analysis Tool

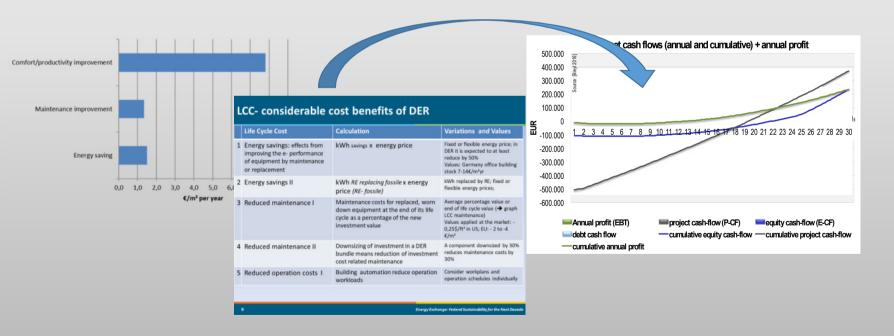


#### Subtask E. Workflow for the Annex 73 EMP and Resiliency analysis



#### Subtask F. Business, Legal and Financial Aspects- Missions and Goals

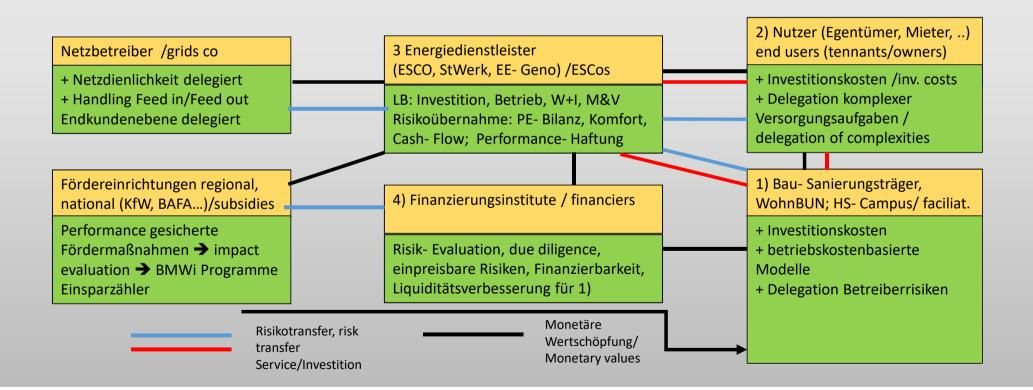
- Overall: Generating reliable implementation models which allow to yield more ambitious energy efficiency standards for NZE Quartiers
- 1: Evaluation of implementation models for NearZE Quartiers
- 2: Evaluation of Life Cycle Cost and Benefits of NZE Quartiers
- 3: Practical implementation of results



Financing of demanding NZE
By considering enhanced LCC
based cash flows

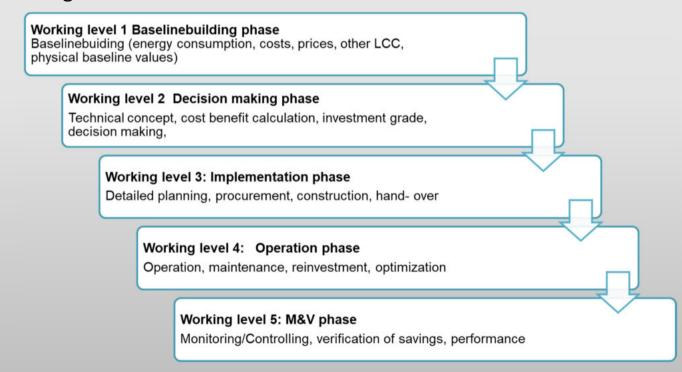
#### Subtask F. Business, Legal and Financial Aspects- Mission and Goals

• 4 technical- organizational structure for implementation models based on the results of A 61 which allows the cash flow based interaction between consumers, storage, production and grids

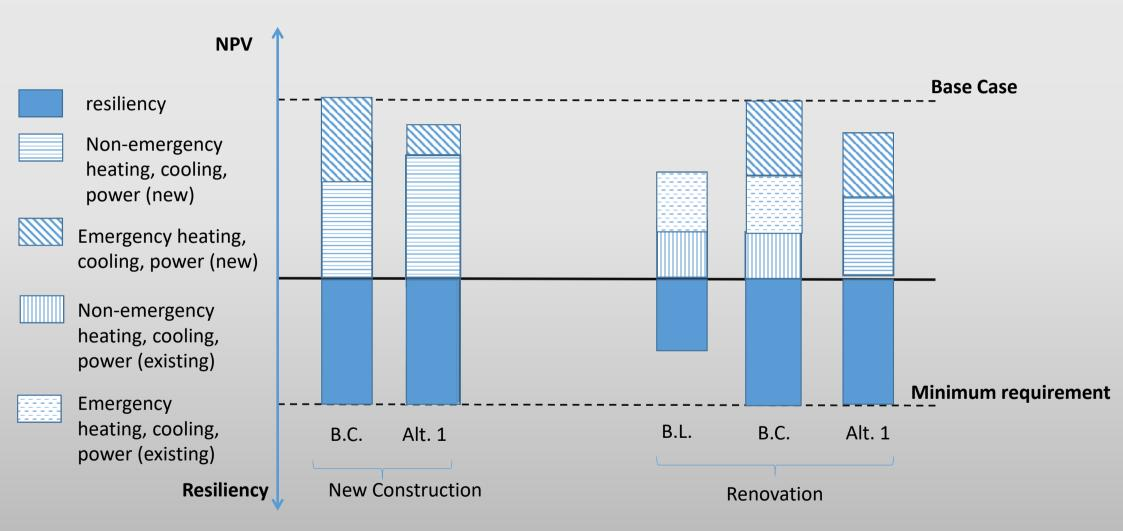


#### Subtask F.: Businsess, Legal and Financial Aspects- Mission and Goals

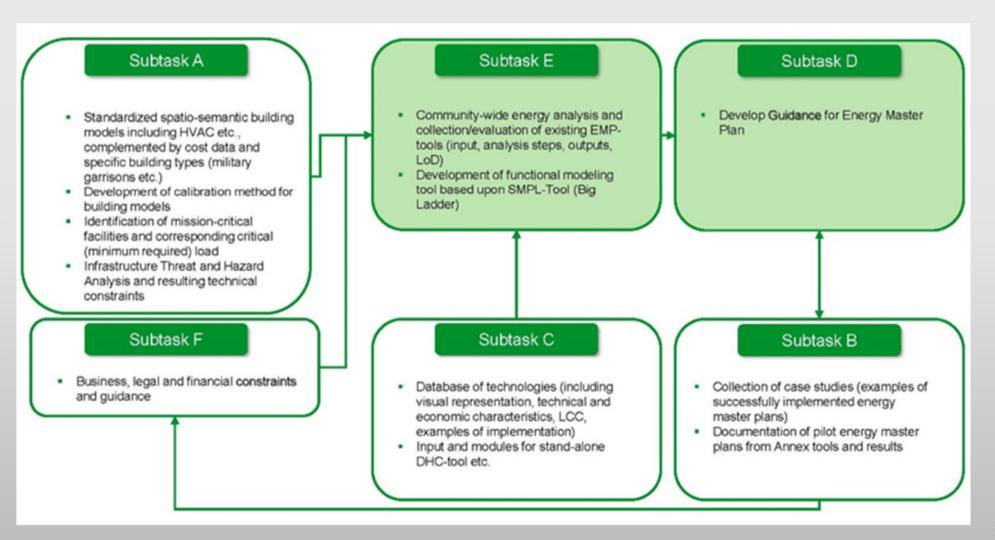
• 5 Risik analysis, quality assurance- exemplary calculation of default risk values for NZE project facilitation based on a five stage work flow



# Subtask F. How to approach LCCA of energy system with requirements to resiliency



### Information Flow for Subtasks A-F



## **Expected Deliverables**

- A "Guide for Energy Master Planning in public building communities"
- Enhancements for Energy Master Planning Tools
- A Book of Case Studies and Pilot Projects (Examples of Energy Master Plans)

## Participating Countries and Organizations

		Subtask	Subtask	Letter of Nat.
Country	Contracting Party	Participant	Co-lead	Participation
Australia	University of Melbourne	A,B,C, D. E, F		Х
	MOD			
Austria	AEE INTEC		F	X
	B.I.G.			
	(Bundesimmobiliengesellschaft)			
Canada	Carleton University		Α	X
	DND???			
Denmark	Aalborg Technical University,	A, B		
	Ramboll		С	
	Danish MOD	A, B		
	KEA/Steinbeis Transfer Centre	A,B	OA, F	
Germany	GEF Engineering,	C, E	С	
	Stuttgart University of Applied	В, С,	Е	
	Sciences,			
	Enisyst,		F	
	German Armed Forces Estate	A,B		
	and Infrastructure Agency			
	German ESCO association	F		
	BPIE		F	
	Susi Funds, Solas Capital Funds	F		

		Subtask	Subtask	Letter of Nat.
Country	Contracting Party	Participant	Co-lead	Participation
Norway	Norwegian Defence Estate Agency	A, B, D, F		·
	SINTEF			
U.K.	UK MOD	A, B		Х
	US. Army Engineer Research and	A, B, C, D, E,	OA, B, D	
	Development Center	F		
	USACE HQ/MP	D		
	GSA	В		
	Oak Ridge National Laboratory		Α	
	Sandia National Laboratory	C, D	Α	,,
U.S.A.	National Renewable Energy	A, B		X
	Laboratory			
	U.S. DOE BTO	A,B		
	International District Energy	B, C		
	Association			
	Carnegie Mellon University	A, B, C		
	Big Ladder Software Company	A,C	Е	

## Operating Agents and Subtasks Co-Leads

Operating Agents	Alexander Zhivov (ERDC, USA) and Rüdiger Lohse (KEA, Germany)
Subtask A:	Scott Bucking (Carleton University, Canada) and Robert Jeffers
	(Sandia National Lab, USA)
Subtask B:	Ingo Leusbrock (AEE, Austria), Michael Case, (ERDC, USA)
Subtask C:	Anders Dyrelund (Ramboll, Denmark) and Domenik Hering (GEF,
	Germany)
Subtask D:	Reinhardt Jank (Germany) and Alexander Zhivov (ERDC, USA)
Subtask E:	Peter Ellis (Big Ladder, USA) and Ursula Eckert (HFT-Stuttgart,
	Germany)
Subtask F:	Rüdiger Lohse, Oliver Rapf, (Building Performance Institute,
	Germany)

#### **Time Schedule**

- Preparation phase one year (through November 2017)
- Working phase 3 years (starting February 1, 2018)
- Reporting phase 1 year

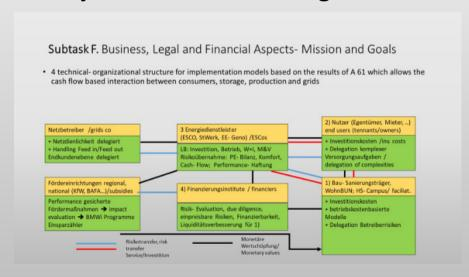
Thank you. Questions??

## ST F 1. Template Framework

- Collection of existing legislation of direct relevance for NZE neighborhoods in the spatial planning process:
  - Who provides or denies allowances, obligations by regional agencies for determined areas
  - Which legislative (directly impacting) structures need to be considered when a NZE quartier is faciltated → cooperation with ST B
  - Set of major standards for the design of NZE (BREAM, CIBSE, ASHRAE)
  - Approximative number of NZE neighborhoods initiated in your country

## ST F Evaluation of implementation models

- 1: Evaluation of implementation models for NZE Quartiers (Oct. 18- March 19)
  - Description of 1- 2 business as usual implementation models in each of the participating countries
  - Acting parties, value generation, monetary flows, contractual structure for the major activities following the structure of a business model template



#### ST F Evaluation of LCC

- 2: Evaluation of Life Cycle Cost and Benefits of NZE Quartiers
  - Template of energetic and non energetic benefits resulting from NZE implementation
  - Description of different LCC and their calculation:
    - Energy: consumption reduction, peak shaving, hourly demand response...
    - Measurement & Refurbishment: avoided maintenance cost building, HVAC
    - Additional LCC: avialble floorspace, comfort, other functional
  - Additional tools: least cost planning approach (decriptive)
  - Impact on the cost- benefit case: calculation of 2 cash- flows (BUA- Advanced LCC) and evaluation of the impact
  - Summary and calculation table

#### ST F Risk evaluation

- 3: Risk evaluation from the perspective of financiers:
  - Evaluation of major activities in 5 acting phases of a NZE development: (baselinebuilding, decision making, planning/design, implementation, operation and M&V)
  - Feed- back process with financiers, ESCos, project facilitators
  - Evaluation of major risks in these 5 acting phases: organizational, design related, technical)
  - De- Risking measures for the major risks (descriptive guideance)

## ST F Evaluation of implementation phase

- 4: Practical implementation of results:
  - Description of the experience in the practical implementation of the LCC and framework analysis at the hand of the pilot case study
  - Comparison of BUA and advanced NZE calculation in the decision making process
  - Additional applied strategies for cost reduction such as LCC
  - Short resumee, lessons learnt → ST B, C

#### ST E Workflow of the scenario develoment

Building model results

Building model results

Manual correcti ons

> Result 1 **Summarized** load profile of the existing areal

Calibration at hand of metered data

Calcula tion

66%

Manual corrections: delete& add buildings

2. Calcula tion

Result2 Base Case (Status quo) Summarized load profile of the adjusted areal

1000

Preselected **Scenarios** (combined components) for highly replicable

quartiers

Subtask B: preselected scenarios

> 3. Calcula tion

Result 3 calculated scenarios

**Evaluation by** decision making criteria: costs, PEE, site energy, resilience

## ST A

A1 Definition of target values on building (and quartier level?)  Representative EUIs  Building energy archetype models  • Collection of existing standards values on building (and perison of methods to be used for buildings (and neighborhoods)  • Conclusion of methods to be used for buildings (and neighborhoods)  • Selection of representative building types/ Oktober 18 neighborhoodtypes  • Collection of EUI values (buildings /neighborhoods)  • Definition of paramenters for the models  • Definition of calculation methods	WP A	Outcomes	Activities / Milestones	Time line
neighborhoodtypes  • Collection of EUI values (buildings /neighborhoods)  Building energy  • Definition of paramenters for the models  archetype models  • Definition of calculation methods	A1	values on building (and	<ul> <li>Summary of methodologies used</li> <li>Conclusion of methods to be used for buildings</li> </ul>	Juli 2018
archetype models • Definition of calculation methods		Representative EUIs	neighborhoodtypes	Oktober 18
• Calculation ?		<u> </u>	Definition of calculation methods	Dec 18