

Risk, Reliability and Resilience of Engineered Systems


October 23, 2020

Arun Veeramany Pacific Northwest National Laboratory (PNNL)



PNNL is operated by Battelle for the U.S. Department of Energy

UNCLASSIFIED





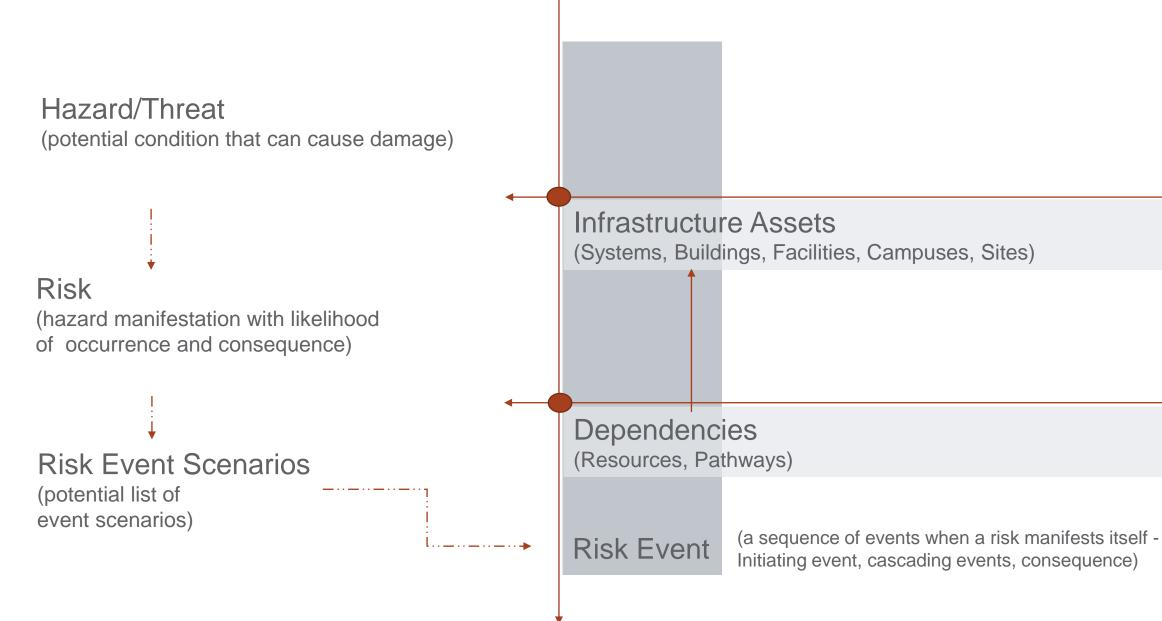
PNNL Experience with Risk-Informed Resilience Planning

- PNNL has supported the following resilience planning efforts for various organizations
 - Technical Resilience Navigator (TRN) for the Federal Energy Management Program (DOE EERE)
 - ✓ <u>https://trn.pnnl.gov/</u>
 - Army Installation Energy and Water Resilience Assessment Guide and Army Guidance for Installation Energy and Water Plans (IEWPs)
 - Resilience planning against low-probability, high consequence power grid events for the Office of Electricity (DOE OE)





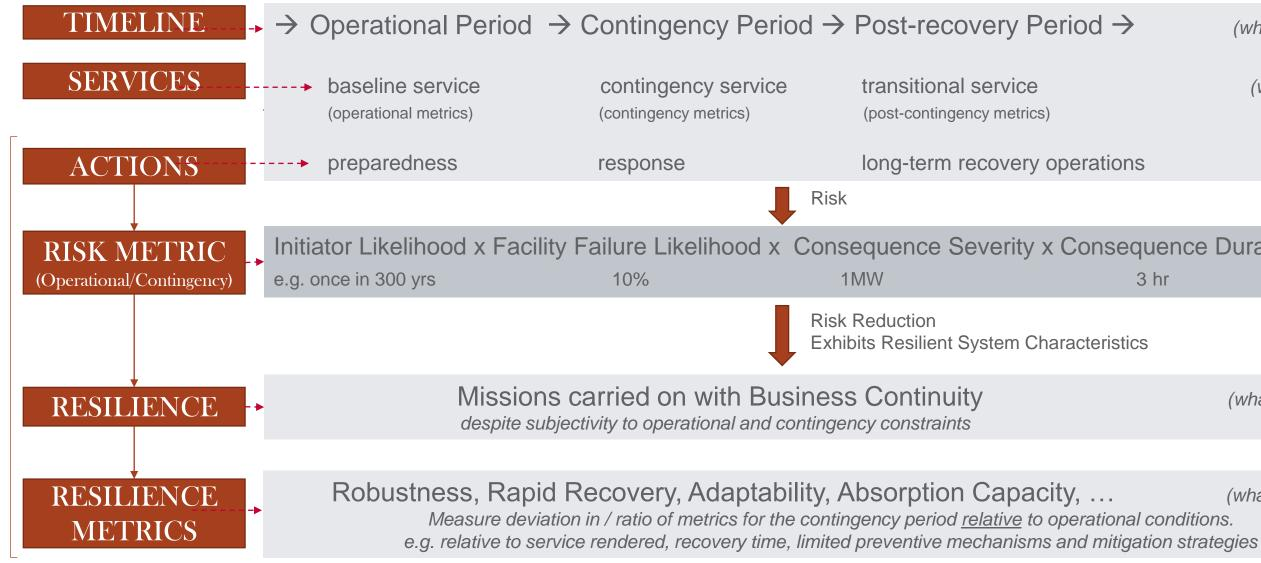
Infrastructure is Exposed to Multiple Hazards



UNCLASSIFIED



Risk in the Context of Resilience



UNCLASSIFIED

\rightarrow bd	(what is observed)
	(what is served)
rations	(what is done)
onsequence	Duration
3 hr	(MWh/yr)

(what is strived for)

(what to measure)



ACTIONS that Enhance Resilience

(come from multiple directions)

Risk Engineering (scientific agencies, insurance engineers)	 Identify and predict risks Identify prevention mechanisms and mitigation strateg risk-informed resilience engineering
Reliability Engineering (designers, manufacturers, operators, reliability and quality engineers)	 -Design for reliability (redundancy, stress resistance, lay -Ensure availability (reduced downtime) and maintainal maintenance) -Avoid overlap between operational downtime and a ris -Situational awareness -reliability-centered resilience engineering
Emergency Preparedness (emergency planners)	-Planning, training, drills - <mark>resilience preparedness</mark>
Disaster Response (first responders)	-Operator response -Evacuation, search and rescue - <mark>disaster resilience</mark>
Policy-making (policy makers, law makers, professional associations)	 Inform policies, laws, regulations, standards, codes resilience-based policy-making
Community Involvement	-Volunteering, awareness, education

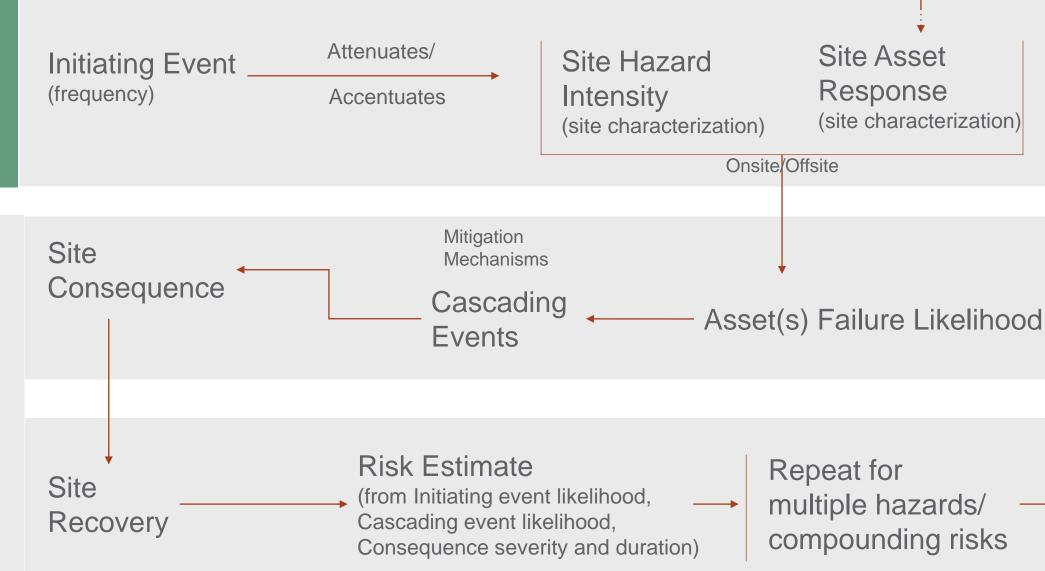
gies

ayers of protection) ability (repair, prognostic

isk event



Methodology – Risk-informed Resilience



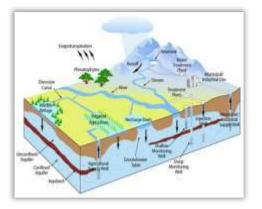
Veeramany, A., Unwin, S.D. et al., 2016. Framework for modeling high-impact, low-frequency power grid events to support risk-informed decisions. International journal of disaster risk reduction, 18, pp.125-137. Veeramany, A. et al., 2017. Trial implementation of a multi-hazard risk assessment framework for high impact low-frequency power grid events. IEEE Systems Journal, 12(4), pp.3807-3815. October 23, 2020



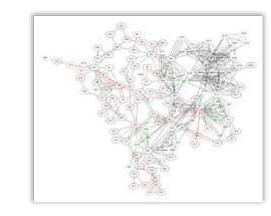
Prevention **Mechanisms** Prioritize for Resilience



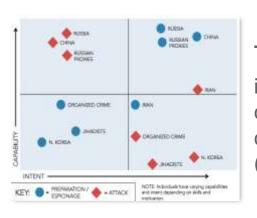
Source and Site Characterization Modeling



Natural Hazard Characterization wildfire model (USFS) hurricane model (NOAA) hydrology model (USGS, DHS FEMA) seismic hazard model (USGS, DHS) tsunami model (DHS FEMA) disease spread (CDC/CommunityFlu)

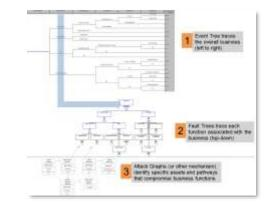


communications transportation



Threat Characterization

intent, motivation, sophistication, capabilities cyber and physical threats (DHS CISA) chemical, biological, radiological, and nuclear (DHS S&T/PANTHR)



Risk/Reliability Assessment fragility curves (stress-oriented) fault trees (deductive) event trees (inductive) reliability blocks (goal-oriented) game theory (adversarial)

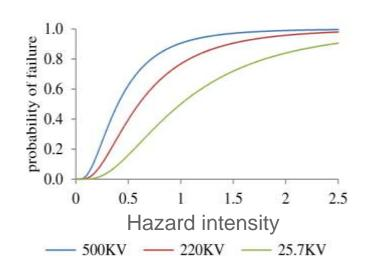
USFS: U.S. Forest Service NOAA: National Oceanic and Atmospheric Administration USGS: U.S. Geological Survey DHS: Department of Homeland Security CDC: Center for Disease Control and Prevention FEMA: Federal Emergency Management Agency CISA: Cyber and Infrastructure Security Agency PANTHR: Probabilistic Analysis of National Threats Hazards and Risks UNCLASSIFIED

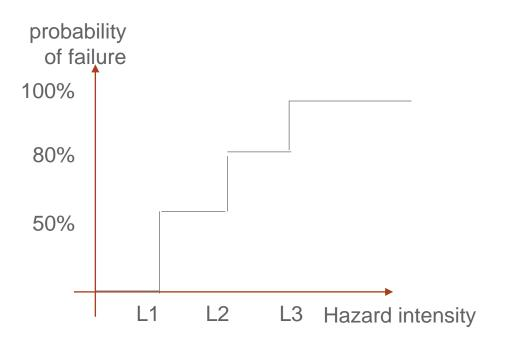


Network Assessment connected facilities electric power grid



Asset Failure Likelihood Estimation – Spectrum of Sophistication





Fragility curves are available in limited hazard/asset combinations.

When precise fragility curves are not available, use elicitation techniques to devise an approximate step function.

DS4 Collapse

DS3


DS2

DS1

DSC

of content

Veeramany, A. et al., 2017. Trial implementation of a multi-hazard risk assessment framework for high-impact low-frequency power grid events. IEEE Systems Journal, 12(4), pp.3807-3815.



When precise fragility curves are not available, use damage states. Limited asset/damage state combinations are available.



0

Fragility Databases

Organization	Hazard	Assets	Intensity Parameter	Notes
DHS FEMA	Hazus-Earthquake	Buildings, non-structural elements: electrical, mechanical, piping, ducts Roads, bridges, tunnels, railways, fuel facilities	Peak Ground Acceleration (g)	Probability acceleration
DHS FEMA	Hazus-Flooding	Pipelines, water treatment plants, plants, stations, tanks, substations	Inundation depth (ft)	% damage
DHS FEMA	Hazus-Tsunami	Wooden house, concrete residential, R/C steel frame	Water depth (ft)	Probability depth
Johns Hopkins, Buffalo, Princeton	Fire	Office, dwelling, library, (multi- storied) with and without sprinklers, steel frame buildings	Fire load (MJ/m ²)	DOI 10.10
GIT, OSU	Wind	Wooden structures	Wind speed (m/s)	DOI: 10.10 9445(2004
Canterbury, NZ	Volcanic	Power, water, wastewater, transportation, HVAC	Tephra thickness (mm)	DOI:10.11
USACE	Seismic, Wind, Flood, Fire	References to several technical papers		ERDC SR

October 23, 2020

R-10-1 July 2010

186/s13617-017-0065-6

)4)130:12(1921)

061/(ASCE)0733-

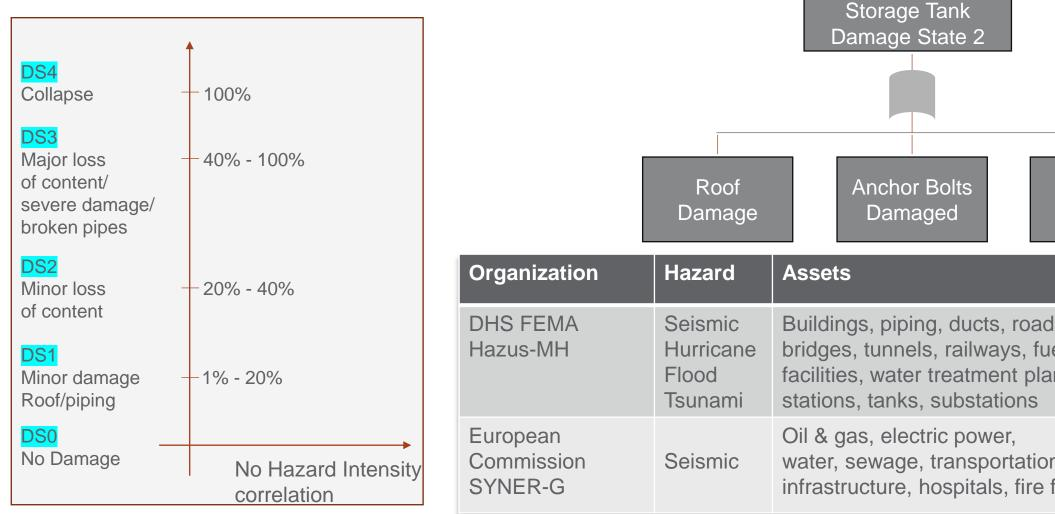
007/s10694-018-0764-5

ty of failure for given water

e by depth of flooding

ty of failure for given ion

Fragility Curves Unavailable -**Damage State Estimation**



- Asset damage states are available, but not asset failure likelihood nor as a function of hazard intensity
- Site-wide consequence modeling is needed after this step

0

Pacific

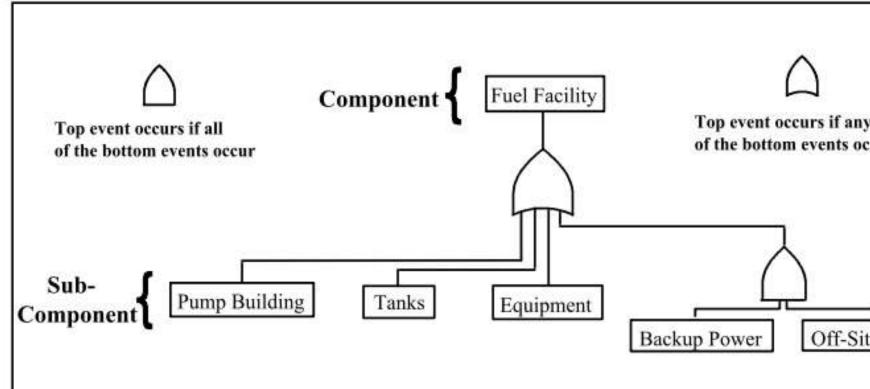
Northwest

Alexoudi, M., Pitilakis, K. and Souli, A., 2010. Fragility functions for water and wastewater system elements, deliverable D3. 5 SYNER-G project: Systemic seismic vulnerability and risk analysis for buildings, lifeline networks and infrastructures safety gain. Aristotle University of Thessaloniki. UNCLASSIFIED October 23, 2020

Overflov Pipe Damage	
ds, iel	Notes https://toolkit.climate .gov/tool/hazus
ants,	
n, fighting	vce.at/SYNER-G/



Pacific



From DHS FEMA Hazus-MH Technical Manual

- Simulate multiple failure combinations in a hazard agnostic way and backtrack all possible facility end states (or)
- Assign damage likelihood to each asset given the hazard conditions from the fragility curves (or)
- Assign damage state to each asset given the hazard conditions and determine facility end state

cur	
-	
te Power	




Conclusion

- Infrastructure can be exposed to several hazards
- Risk is a basis for measuring resilience improvement
 - Resilience targets both missions and business continuity
 - There's a stable of established and proven methods for risk quantification
 - Resilience metrics, where they exist, are diverse and often don't allow direct comparison of disparate resilience options.
- There are diverse means of achieving resilience
 - Risk and reliability engineering, emergency preparedness, disaster response, …
- A risk-informed approach to resilience supports resilience prioritization
 - Between hazards, there is a wide range of maturity in available hazard and fragility information
 - Helps select among resilience enhancement options



Thank you



UNCLASSIFIED